

BCR16CS-12LB

Triac

Medium Power Use

(The product guaranteed maximum junction temperature of 150°C)

REJ03G0471-0300 Rev.3.00 Nov 30, 2007

Features

• $I_{T (RMS)}$: 16 A $V_{DRM} : 600 \text{ V}$

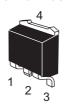
 I_{FGTI} , I_{RGTI} , $I_{RGT\,III}$: 30 mA (20 mA) Note6

Non-Insulated Type

Planar Passivation Type

Outline

RENESAS Package code: PRSS0004AB-A (Package name: TO-220S)





- 1. T₁ Terminal
- 2. T₂ Terminal
- 3. Gate Terminal
- 4. T₂ Terminal

Applications

Contactless AC switch, light dimmer, electronic flasher unit, hair drier, control of household equipment such as TV sets, stereo systems, refrigerator, washing machine, infrared kotatsu, carpet, electric fan, solenoid driver, small motor control, solid state relay, copying machine, electric tool, electric heater control, and other general purpose control applications

Warning

- 1. Refer to the recommended circuit values around the triac before using.
- 2. Be sure to exchange the specification before using. Otherwise, general triacs with the maximum junction temperature of 125°C will be supplied.

Maximum Ratings

Parameter	Symbol	Voltage class	Unit	
Repetitive peak off-state voltage ^{Note1}	V_{DRM}	600	V	
Non-repetitive peak off-state voltage ^{Note1}	V _{DSM}	720	V	

BCR16CS-12LB (The product guaranteed maximum junction temperature of 150°C)

Parameter	Symbol	Ratings	Unit	Conditions
RMS on-state current	I _{T (RMS)}	16	А	Commercial frequency sine full wave 360° conduction $Tc = 125^{\circ}C^{Note3}$
Surge on-state current	I _{TSM}	170	А	60Hzsinewave 1 full cycle, peak value, non-repetitive
I ² t for fusing	l ² t	121	A ² s	Value corresponding to 1 cycle of half wave 60Hz, surge on-state current
Peak gate power dissipation	P_{GM}	5	W	
Average gate power dissipation	P _{G (AV)}	0.5	W	
Peak gate voltage	V_{GM}	10	V	
Peak gate current	I _{GM}	2	Α	
Junction temperature	Tj	- 40 to +150	°C	
Storage temperature	Tstg	- 40 to +150	°C	
Mass	_	1.2	g	Typical value

Notes: 1. Gate open.

Electrical Characteristics

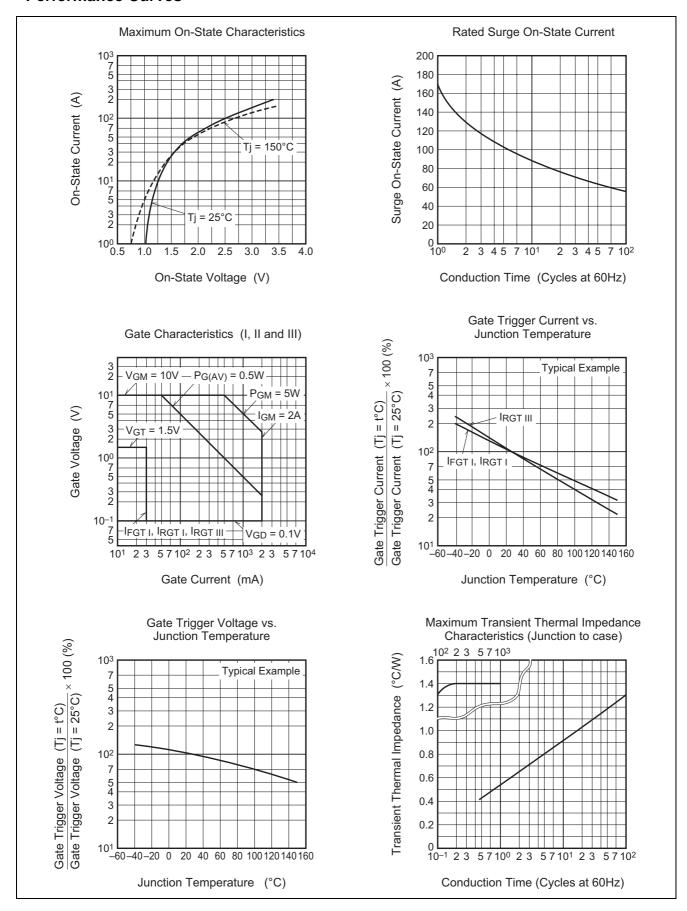
Parameter		Symbol	Min.	Тур.	Max.	Unit	Test conditions
Repetitive peak off-state current		I _{DRM}	_	_	2.0	mA	Tj = 150°C, V _{DRM} applied
On-state voltage		V_{TM}	_	_	1.5	V	Tc = 25°C, I _{TM} = 25 A, Instantaneous measurement
Gate trigger voltage ^{Note2}	I	V_{FGTI}	_	_	1.5	V	Tj = 25°C, $V_D = 6 V$, $R_L = 6 \Omega$,
	II	V_{RGTI}	_	_	1.5	V	$R_G = 330 \Omega$
	III	V_{RGTIII}	_	_	1.5	V	
Gate trigger current ^{Note2}	I	I_{FGTI}	_	_	30 ^{Note6}	mA	$Tj = 25$ °C, $V_D = 6$ V, $R_L = 6$ Ω,
	II	I_{RGTI}	_	_	30 ^{Note6}	mA	$R_G = 330 \Omega$
	III	$I_{RGT_{III}}$	_	_	30 ^{Note6}	mA	
Gate non-trigger voltage		V_{GD}	0.2/0.1	_	_	V	$Tj = 125^{\circ}C/150^{\circ}C, V_D = 1/2 V_{DRM}$
Thermal resistance		R _{th (j-c)}	_	_	1.4	°C/W	Junction to case Note3 Note4
Critical-rate of rise of off-state commutating voltage ^{Note5}		(dv/dt)c	10/1	_	_	V/μs	Tj = 125°C/150°C

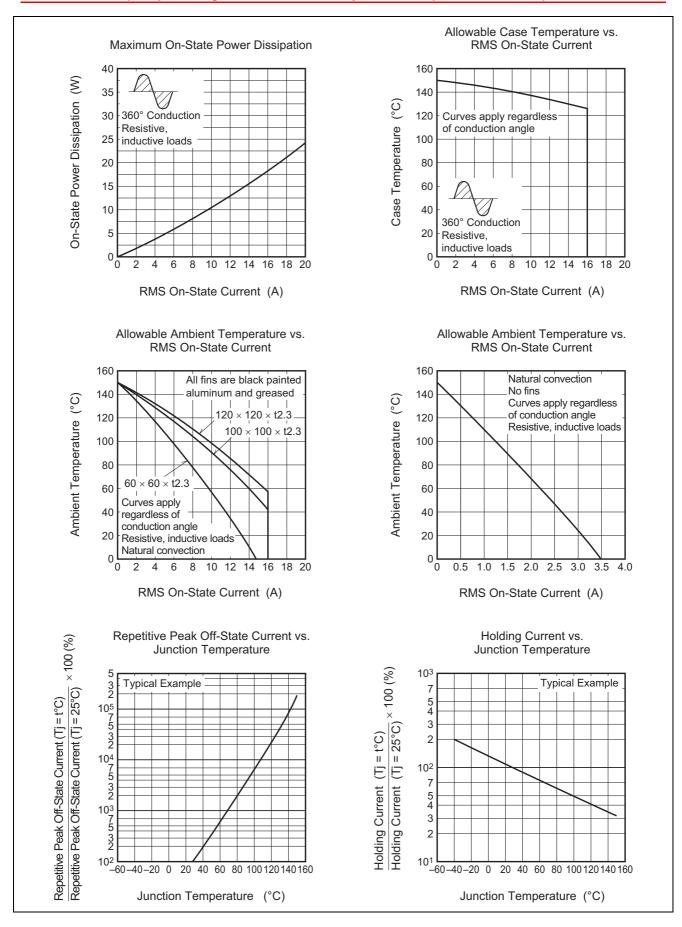
Notes: 2. Measurement using the gate trigger characteristics measurement circuit.

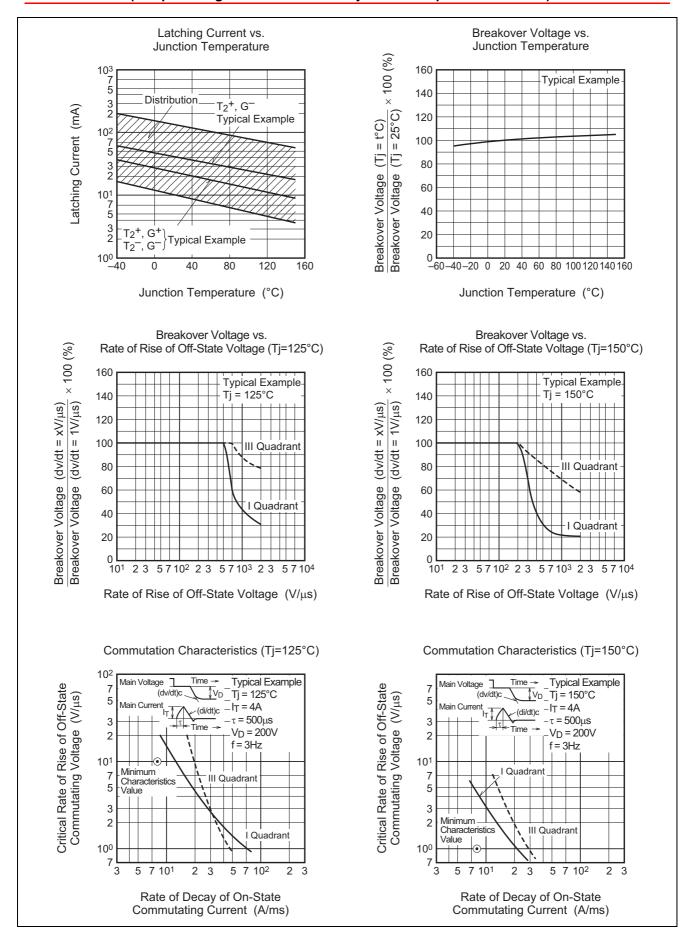
- 3. Case temperature is measured on the T_2 tab.
- 4. The contact thermal resistance $R_{th\ (c-f)}$ in case of greasing is 1.0°C/W.
- 5. Test conditions of the critical-rate of rise of off-state commutating voltage is shown in the table below.
- 6. High sensitivity ($I_{GT} \le 20$ mA) is also available. (I_{GT} item: 1)

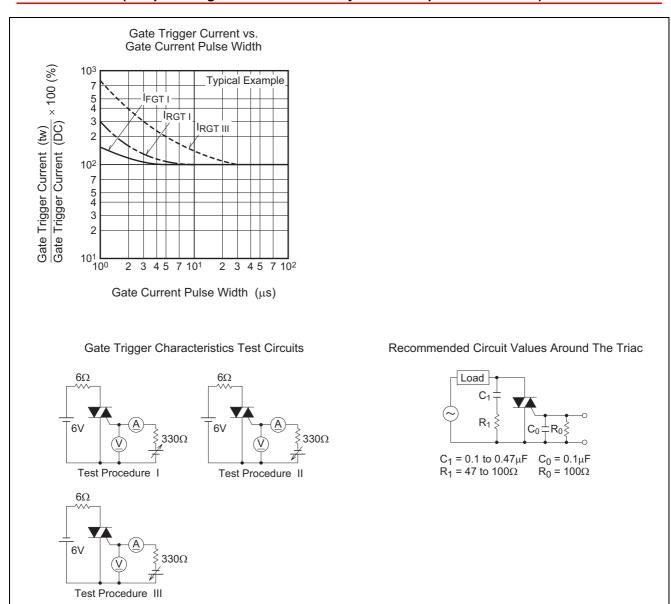
Test conditions	Commutating voltage and current waveforms (inductive load)		
1. Junction temperature Tj = 125°C/150°C	Supply Voltage → Time		
2. Rate of decay of on-state commutating current (di/dt)c = - 8.0 A/ms	Main Current (di/dt)c → Time		
3. Peak off-state voltage $V_D = 400 \text{ V}$	Main Voltage Time		

Performance Curves

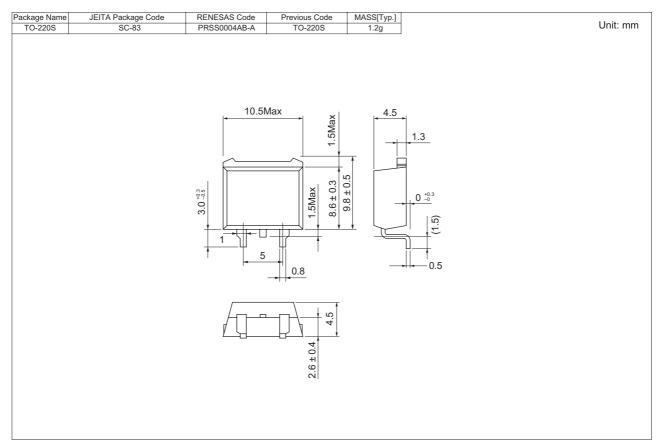








Package Dimensions



Order Code

Lead form	Standard packing	Quantity	Standard order code	Standard order code example
Surface-mounted type	Taping	1000	Type name – T +Direction (1 or 2) +1	BCR16CS-12LB-T11
Surface-mounted type	Plastic Magazine (Tube)	50	Type name	BCR16CS-12LB

Note: Please confirm the specification about the shipping in detail.

Renesas Technology Corp. sales Strategic Planning Div. Nippon Bldg., 2-6-2, Ohte-machi, Chiyoda-ku, Tokyo 100-0004, Japan

- Renesas lechnology Corp. Sales Strategic Planning Div. Nippon Bldg., 2-6-2, Ohte-machi, Chiyoda-ku, Tokyo 100-0004, Japan Notes:

 1. This document is provided for reference purposes only so that Renesas customers may select the appropriate Renesas products for their use. Renesas neither makes warrantes or representations with respect to the accuracy or completeness of the information in this document nor grants any license to any intellectual property girbs to any other rights of representations with respect to the information in this document in this document of the purpose of the respect of the information in this document in the product data, diagrams, charts, programs, algorithms, and application circuit examples.

 3. You should not use the products of the technology described in this document for the purpose of military use. When exporting the products or technology described herein, you should follow the applicable export control laws and regulations, and procedures required by such laws and regulations, and procedures required to change without any plan protein. Before purchasing or using any Renesas products listed in this document, in the such procedure in the procedure of the development of the development of the development of the procedure of the development of the de



RENESAS SALES OFFICES

http://www.renesas.com

Refer to "http://www.renesas.com/en/network" for the latest and detailed information.

Renesas Technology America, Inc.

450 Holger Way, San Jose, CA 95134-1368, U.S.A Tel: <1> (408) 382-7500, Fax: <1> (408) 382-7501

Renesas Technology Europe Limited
Dukes Meadow, Millboard Road, Bourne End, Buckinghamshire, SL8 5FH, U.K.
Tel: <44> (1628) 585-100, Fax: <44> (1628) 585-900

Renesas Technology (Shanghai) Co., Ltd.
Unit 204, 205, AZIACenter, No.1233 Lujiazui Ring Rd, Pudong District, Shanghai, China 200120 Tel: <86> (21) 5877-1818, Fax: <86> (21) 6887-7858/7898

Renesas Technology Hong Kong Ltd.
7th Floor, North Tower, World Finance Centre, Harbour City, Canton Road, Tsimshatsui, Kowloon, Hong Kong Tel: <852> 2265-6688, Fax: <852> 2377-3473

Renesas Technology Taiwan Co., Ltd. 10th Floor, No.99, Fushing North Road, Taipei, Taiwan Tel: <886> (2) 2715-2888, Fax: <886> (2) 3518-3399

Renesas Technology Singapore Pte. Ltd.
1 Harbour Front Avenue, #06-10, Keppel Bay Tower, Singapore 098632 Tel: <65> 6213-0200, Fax: <65> 6278-8001

Renesas Technology Korea Co., Ltd. Kukje Center Bldg. 18th Fl., 191, 2-ka, Hangang-ro, Yongsan-ku, Seoul 140-702, Korea Tel: <82> (2) 796-3115, Fax: <82> (2) 796-2145

Renesas Technology Malaysia Sdn. Bhd
Unit 906, Block B, Menara Amcorp, Amcorp Trade Centre, No.18, Jln Persiaran Barat, 46050 Petaling Jaya, Selangor Darul Ehsan, Malaysia Tel: <603> 7955-9390, Fax: <603> 7955-9510